



High performance canned pumps for a wide variety of uses

NRD series models are small canned motor centrifugal pumps powered by brushless DC motors. They are incredibly compact, lightweight, quiet and feature seal less construction designed to eliminate the potential for leakage. The models in the NRD series offer a wider range of options with their flow adjustment feature (DC 1 to 5V), support for high-temperature liquid (0°C to 80°C), and capacity to be installed in areas with high ambient temperature (0°C to 50°C).

Seal-less design

The pumps are equipped with a small, lightweight canned motor encapsulated in resin. This construction requires less space than magnet pumps, while the seal-less design prevents liquid leakage.

Multiple connection types

There are three different port connection options available, Hose Barb, NPT Thread or R Thread. Select the option that best fits your location and installation.

Long life

A Brushless DC motor is employed as the pump drive. This motor design eliminates pump/motor failures due to brush wear, ensuring a service life equal to AC motors.

Readily compliant with international standards

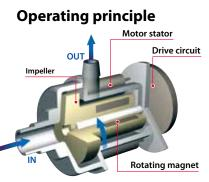
The NRD series power voltage is classified as safety voltage (50V or less), which allows the user to easily comply with international standards such as UL, CSA, CE and GS. The DC power supply does not have a region-specific voltage or frequency, allowing for unified usage.

Flow adjustment feature and built-in drive technology

An external input signal (DC 1 to 5V) can be used to vary the flow rate. The NRD series models are also equipped with a built-in motor drive circuit. With this circuit, the power can be connected to variable external input to operate the pump.

High temperature environments

The pump can be installed in an environment with an ambient temperature of up to 50°C. It can also pump fluids as warm as 80°C.



Canned motor centrifugal pumps directly drive the rotor magnet that is coupled to the impeller. The pump chamber is completely sealed from the exterior by a static o-ring. The impeller is driven by a rotating magnetic field that doesn't require a shaft seal.

In addition, these products have a simpler and more compact structure than pumps which have external drive magnets.



NRD-05 Hose type



NRD-08 Thread type



NRD-12 Hose type

Typical applications

Fuel cells: Cogeneration systems (cooling and circulation)

Medical: Biochemical analysis, Cooling systems, Patient temperature management

medical equipment, Cooling for laser treatment

Physical/chemical analysis: Thermostats, Pure water equipment, Different types of analyzers

Vending machines: Dispensers

Photo: Automatic film developing machines, X-ray film developing machines

Semiconductors: Semiconductor cooling systems

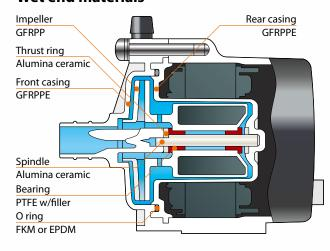
Surface treatment: Small plating machines

Solar power systems: Electric water heaters, Solar battery heat collectors

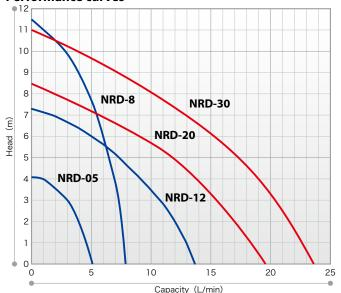
Electric cars: Radiators, Heaters



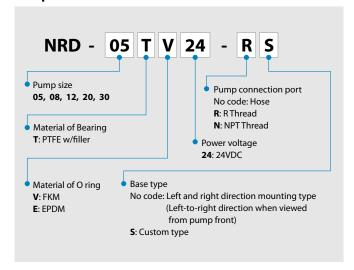
Wet end materials



Performance curves



Pump identification



Specifications

Model		tion sizes nm	Max. Capacity ^{Note1}	Max. Head ^{Note1}	Noise ^{Note2}	Limit of spe-	Motor		Mass
Model	IN	OUT	L/min	m	dB	cific gravity	Power voltage V	Output W	kg
	14	8							
NRD-05	R3/8	R1/8	5.1	4.1	up to 40	1.07 DC24 6	6	0.4	
	NPT3/8	NPT1/8							
	14	8					1.07 DC24		0.4
NRD-08	R3/8	R1/8	7.9	11.5	up to 45	1.07		22	
	NPT3/8	NPT1/8							
	18	18							
NRD-12	R3/8	R3/8	13.6	7.4	up to 45	1.07	DC24	17	0.4
	NPT3/8	NPT3/8							
NRD-20	21	17	19.5	8.5	up to 55	1.0	DC24	28	1.2
	R1/2	R3/8							
	NPT1/2	NPT3/8							
	21	17							
NRD-30	R1/2	R3/8	23.5	11	up to 55	1.0	DC24	45	1.2
	NPT1/2	NPT3/8							

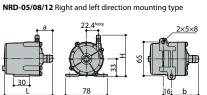
Note 1: The numerical values listed in the table represent the average performance values for when NRD series models are shipped from the factory. The individual differences between models may result in an error discrepancy of $\pm 10\%$.

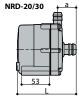
- Note2: Noise was measured at a location 1 meter away from pump front, using the A scale. Test performance using pure water at room temperature.
- The maximum discharge rate is the discharge rate for when the pump head is at 0 meters and the maximum pump head is based on the shut-off total head.
- The viscosity limit of the working fluid is up to 1.0 mPa·s (with specific gravity of NRD-05/08/12: 1.07 pm, NRD-20/30: 1.0 pm).
 Specifications/Environmental conditions Ambient temperature: 0°C to 50°C, Working liquid temperature: 0°C to 80°C, Relative humidity: 35% to 85% RH

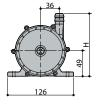
Please note that the above conditions vary depending on working liquid and heat cycle specifications.

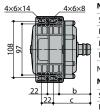
Dimensions (mm)

Note: NRD-12 is 21mm









NRD-05/08/12 Right and left direction mounting type

Specification	Н	L	a	b
Hose	78(84)	91(92.5)	29.5(31)	50.5(52)
R Thread	75.5(84)	90.5(92.5)	29(31)	50(52)
NPT Thread	75.5(84)	90.5(92.5)	29(31)	50(52)

Note: () dimensions are NRD-12.

=0,50					
Specification	Н	L	a	b	С
Hose	119	112	35	59.5	70.5
R Thread	115	107	30	54.5	65.5
NPT Thread	115	107	30	54.5	65.5

IWAKI CO., LTD. 6-6 Kanda-Sudacho 2-chome Chiyoda-ku Tokyo 101-8558 Japan TEL: (81)3 3254 2935 FAX: 3 3252 8892

IWAKI has global net work.
Please find your distributor location at

TEL: (1)508 429 1440 TEL: (54)11 4745 4116 European office: IWAKI Europe GmbH TEL: (49)2154 9254 0 FAX: 2154 9254 48 U.S.A. : IWAKI America Inc.
Argentina : IWAKI America Inc. (Argentina Branch) FAX: 508 429 1386 : IWAK I Europe GmbH
: IWAKI Europe GmbH
: IWAKI Europe GmbH (Netherlands Branch)
: IWAKI Europe GmbH (Italy Branch)
: IWAKI Europe GmbH (Spain Branch)
: IWAKI Belgium N.V.
: IWAKI Nordic A/S TEL: (49)2154 9254 50 FAX: 2154 9254 55
 Argentina
 I:WAKI America Inc. (Argentina Branch)
 TEL: (54)11 4745 4116

 Brasil
 :IWAKI Da Brasil Comercio De Bombas Hidraulicas LTDA.
 TEL: (55)19 3244 5900

 Singapore:
 :IWAKI Singapore Pte Ltd.
 TEL: (65)6316 2028

 Indonesia
 :IWAKI Singapore (Indonesia Office)
 TEL: (66)2716 906606

 Malasysia
 :IWAKI Pumps Australia Pty Ltd.
 TEL: (60)3 7803 8807

 Australia
 :IWAKI Pumps Co., Ltd.
 TEL: (86)20 83250603

 Imalia
 :IWAKI Pumps (Shanghai) Co., Ltd.
 TEL: (86)20 84350603

 Iwaki Pumps (Shanghai) Co., Ltd.
 TEL: (86)20 4830603
 TEL: (86)20 4820

 Iwaki Pumps (Shanghai) Co., Ltd.
 TEL: (86)20 8227 6900
 TEL: (86)20 8322 2471

 Imaliand
 :IWAKI (Thailand) Co., Ltd.
 TEL: (66)2 322 2471
 TEL: (49)2154 9254 50 TEL: (31)74 2420011 TEL: (39)0444 371115 TEL: (34)93 37 70 198 TEL: (32)13 67 02 00 TEL: (45)48 24 2345 FAX: (49)2154 925448 Holland FAX: 19 3244 5900 FAX: (49)2134 923 FAX: 0444 335350 FAX: 93 47 40 991 FAX: 13 67 20 30 FAX: 48 24 2346 FAX: 6316 3221 FAX: 21 6906612 FAX: 3 7803 4800 FAX: 2 9899 2421 Italy Spain Belgium Denmark : IWAKI Nordic A/S : IWAKI Suomi Oy : IWAKI France S. A. : IWAKI Norge AS : IWAKI Sverige AB : IWAKI Pumps (UK) Ltd. FAX: 48 24 2346 FAX: 9 2742715 FAX: 1 64 49 92 73 FAX: 23 38 49 01 FAX: 8 511 72922 FAX: 1743 366507 Finland TEL: (358)9 2745810 FAX: 2607 1000 FAX: 20 84359181 France Norway Sweden U.K. TEL: (33)1 69 63 33 70 TEL: (47)23 38 49 00 TEL: (46)8 511 72900 TEL: (44)1743 231363 FAX: 21 6272 6929 FAX: 2 2630 4801 FAX: 2 8227 6818 FAX: 2 322 2477



Caution for safety use:

Before use of pump, read instruction manual carefully to use the product correctly.

Actual pumps may differ from the photos. Specifications and dimensions are subject to change without prior notice. For further details please contact us.

Legal attention related to export.

Our products and/or parts of products fall in the category of goods contained in control list of international regime for export control.

The posting and copying from this catalogu Please be reminded that export license could be required when products are exported due to export control regulations of countries.